

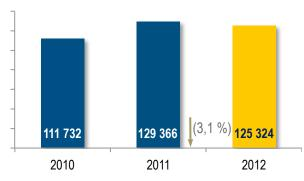
2012 IFRS MOESK Group **Financial Results**



Indicator	2011	2012	Change 2012/2011
Revenue, mln rub.	129 366	125 324	-3,1 %
Results from Operating activities, mln rub.	25 110	26 186	4,3 %
EBITDA ⁽¹⁾ , mln rub.	41 649	43 580	4,6 %
EBITDA margin, %	32,2 %	34,8 %	2,6 p.p.
Net profit, mln rub.	18 043	18 950	5,0 %
Profit margin, %	13,9 %	15,1 %	1,2 p.p.
Net Debt, mln rub.	42 531	45 776	7,6 %
Net Debt/EBITDA, x	1,02	1,05	0,03 р.р.
Productive supply, mln kWh	75 470	78 546	4,1 %



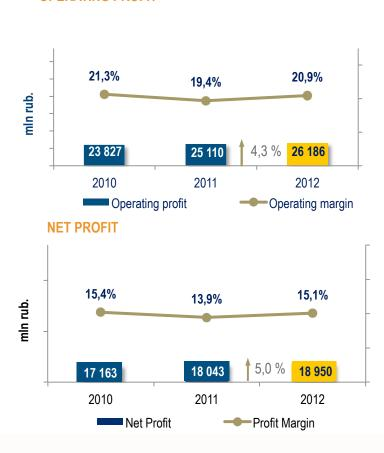




EBITDA



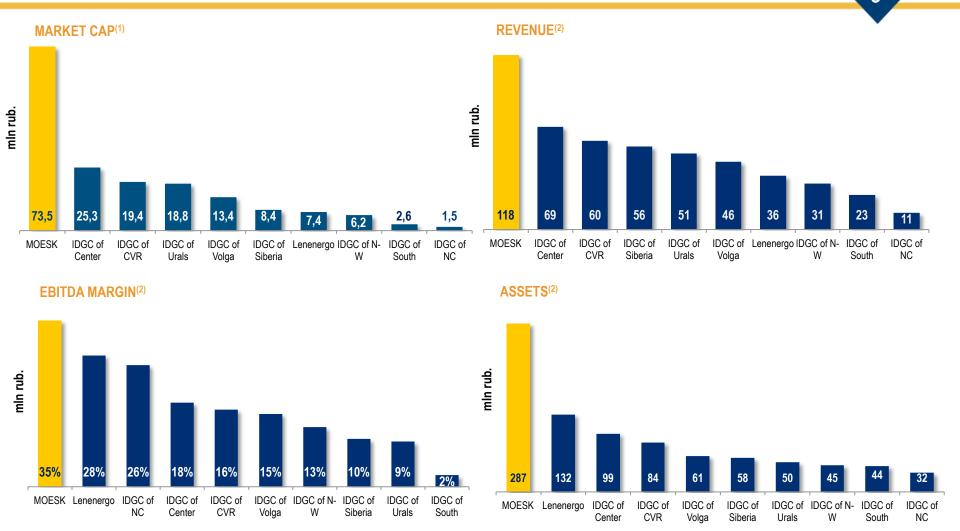
OPERATING PROFIT



The reasons for the change in key financial indicators relative to 2011:

- revenue decrease is caused by the partial transfer of Moscow "Joint Payment" operator function to JSC "United Utility Company" (OEK).
- operating profit rise was achieved due to other operating profit increase (+143 % because of taking on charge of the fixed assets as the result
 of inventory procedures).
- net profit rose due to operating profit increase, finance income growth (+ 1 458 % as the result of purchasing of JSC "Energocenter" bonds basing on consolidated level) and JSC "Energocenter" bond borrowing discounting owing to conclusion of agreement with creditors).



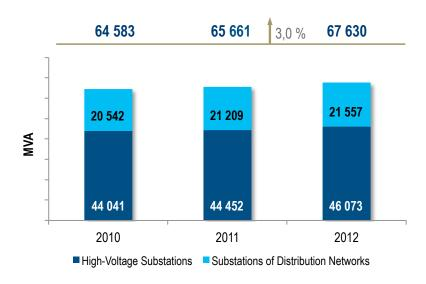


JSC "MOESK" IS THE LARGEST AMONG ALL RUSSIAN GRID COMPANIES

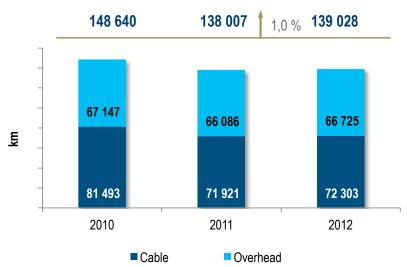
Note: (1) basing on closing price as of 28.12.2012, source: Bloomberg; (2) According to Operating segments of 2012 IFRS JSC «Russian Grids» (management accounting data)



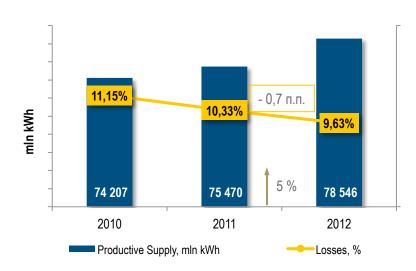
TRANSFORMER CAPACITY



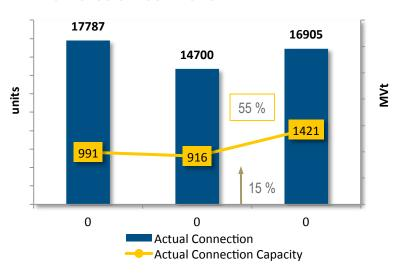
LENGTH OF POWER TRANSMISSION LINES



PRODUCTIVE SUPPLY AND LOSSES

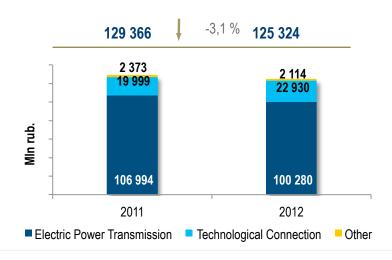


TECHNOLOGICAL CONNECTION



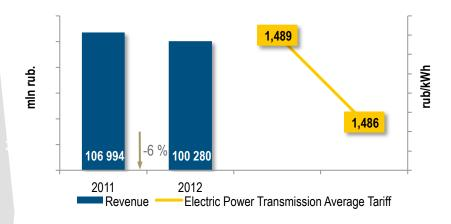


REVENUE STRUCTURE BY ACTIVITY, MLN RUB.

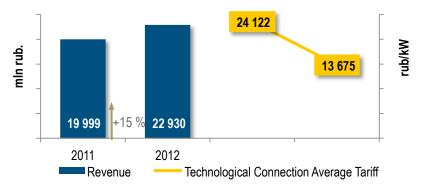


6 % revenue from electricity transmission decrease is caused by the partial transfer of Moscow "Joint Payment" operator function to JSC "United Utility Company" (OEK). 15 % of the revenue from technological connection according to IFRS in comparison with 7,8 % according to RAS took place due to including of earnings under loss compensation agreements into the revenue according to IFRS.

ELECTRICITY TRANSMISSION REVENUE AND AVERAGE TARIFF

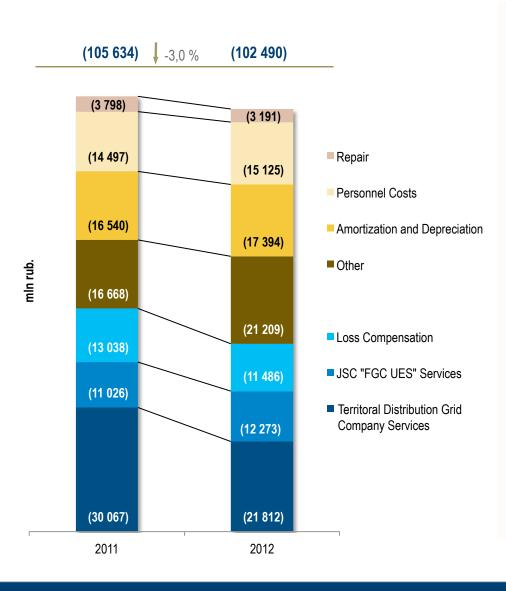


TECHNOLOGICAL CONNECTION REVENUE AND AVERAGE TARIFF (1)





OPERATING COST STRUCTURE



Reduction of operating costs is mainly caused by the change in electricity transmission payment scheme inside Moscow. As the result expenses on Territorial Distribution Grid Company services fell by 27 % and accounted to 21 % of all operating costs in comparison with 28 % in 2011.

Decrease of loss compensation costs is the consequence of energy efficiency measure implementation and decline of electricity price purchased for loss compensation purposes.

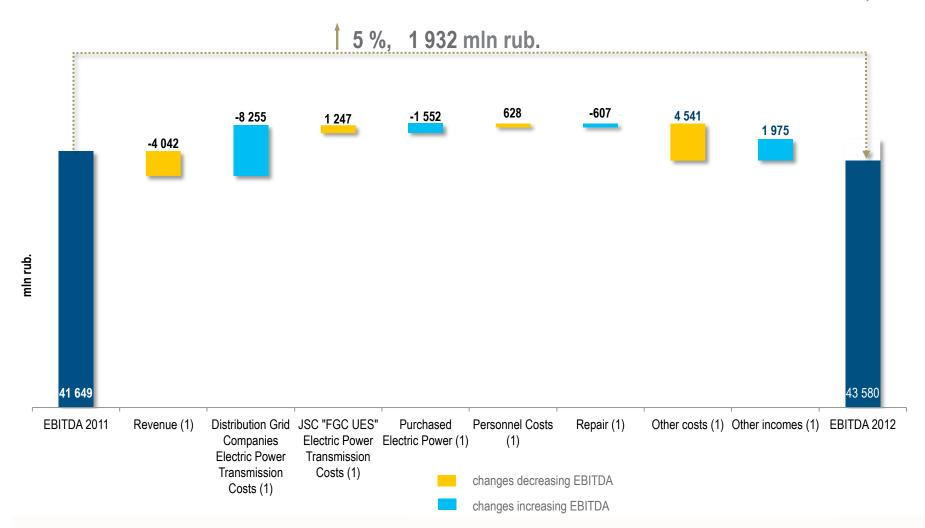
Personnel costs growth was prompted by the rise of payments into Pension Fund of Russia and decline of actuarial income under long-term personnel benefits.

Reduction of costs on repairs is the result of absence of additional works on repairing the damage caused by "Freezing rain".

Rise of depreciation and amortization is driven by the significant increase in commissioning and modernization of fixed assets at the end of 2011 and during 2012.

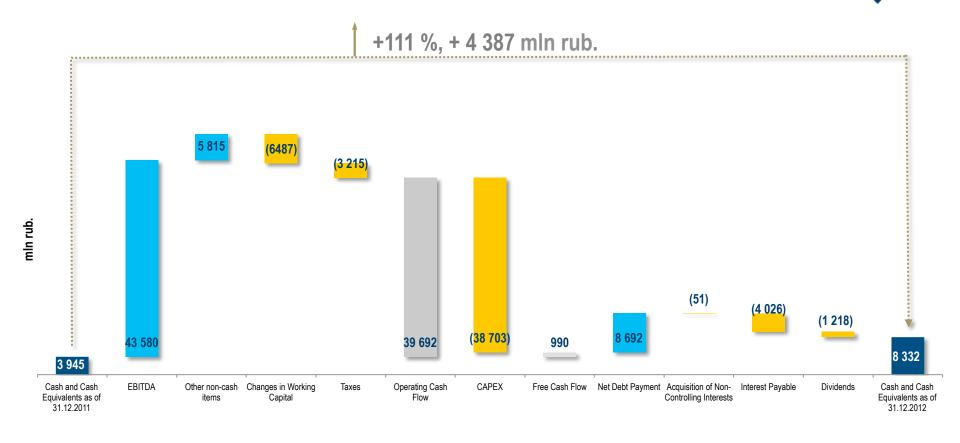
Among other operating costs maximum growth was shown in the following articles: provision for inventory obsolescence, impairment losses on property, plant and equipment, provision for legal claims, registration of rights to property, services of partners regarding technological connection.

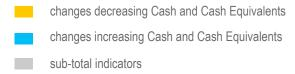




5 % EBITDA growth is explained by the reduction of expenditures for electricity transmission, lease, repair as well as other operating profit expansion.





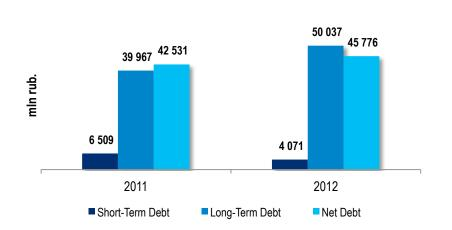




			*	
Indicator	2011	2012	Change 2012/2011	
Operating Profit, mln rub.	25 110	26 186	4,3 %	
Finance income, mln rub.	124	1 933	1 459 %	
Finance costs, mln rub.	(1 789)	(2 722)	52 %	
EBT, mln rub.	23 445	25 397	8 %	
Income Tax Expenses, mln rub.	(5 402)	(6 447)	19 %	
Net Profit, mln rub.	18 043	18 950	5 %	
Issued Shares, units	48 707 091 574 -			
Profit per Share, rub./units	0,3685	0,3893	6 %	

Operating profit rise was achieved in 2012 due to reduction of payments for loss compensation, services of territorial grid organizations, lease and repair.

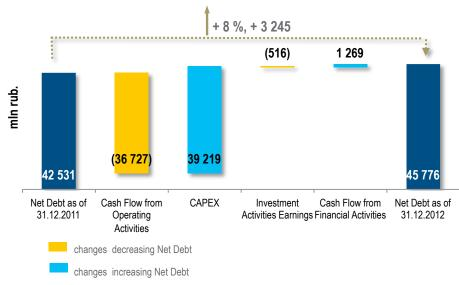
DEBT STRUCTURE AND NET DEBT



FINANCIAL INDICATORS

Indicator	2011	2012	Change
Net Debt/Capital, x	0,35	0,33	(0,02) p.p.
Capital/Total Assets, x	0,49	0,52	0,03 p.p.
Net Debt/EBITDA, x	1,02	1,05	0,03 p.p.
Weighted Average Interest Rate, %	8,16	8,59	0,43 p.p.

NET DEBT CHANGE ANALYSIS



DEBT STRUCTURE BY TYPES OF BORROWINGS

Indicator	2011	2012	Change
Loans and Borrowings, mln rub.	39 065	42 295	8 %
Financial Lease Liabilities, mln rub.	2 921	926	(68 %)
Notes, mln rub.	1 254	-	(100 %)
Bonds, mln rub.	3 236	10 886	(236 %)
Итого	46 476	54 107	16 %

11.01.2012

S&P assigned JSC "MOESK" credit ratings «BB-/ ruAA-»; forecast -«stable»

05.05.2012

On an order dated 05.05.2012 № 241 Russian Ministry for Energy approved JSC "MOESK" 2012-2017 Investment Program

25.06.2012

Annual
Shareholder
meeting took place
and decided to
approve dividend
amount of 1 218
mln rub., thus
dividend per share
accounted to 0,025
rub.

10.07.2012

Pyotr Alekseevich Sinyutin is appointed as Acting Director General

<u>12.10.2012</u>

Russian Federal Agency for Tariffs agreed transfer of the Company to RAB and longterm parameters of tariff regulation for 2012-2017

01.11.2012

Transfer to tariff regulation under RAB method

19.11.2012

Russian Ministry for Energy increased 2012-2017 Investment Program by 1,4 %

18.12.2012

JSC "MOESK" shares are included into MICEX Index



This presentation is not an offer or invitation to make an offer (advertisement) in relation to purchase of, or subscription to securities of JSC "MOESK". Neither the presentation, nor any of its part, nor the fact of its presentation or distribution serves as a basis for entering into any contract or taking an investment decision, so the presentation should not be relied on in this respect.

This presentation may contain forward-looking statements. Forward-looking statements are not based on actual circumstances and include statements in respect of intentions, opinions or current expectations of JSC "MOESK" regarding results of its activity, financial position, liquidity, prospects of growth, strategy and the sector in which JSC "MOESK" carries out operations. By its nature such forward-looking statements are characterized by presence of risks and factors of uncertainty since they are related to events and depend on circumstances which may never happen in the future. JSC "MOESK" warns that forward-looking statements are not a guarantee of the future indices, and actual results of activity of JSC "MOESK", its financial position and liquidity, as well as development of the sector in which it works, can differ essentially from those specified in forward-looking statements, contained in this document. Besides, even if the results of activity of JSC "MOESK", its financial position and liquidity, as well as development of the sector in which it works correspond to forward-looking statements contained in this document, these results and events are not an indicator of results and events in the future.

Besides the official information on the activity of JSC "MOESK", this presentation contains the information obtained from third parties. This information has been received from sources which, in opinion of JSC "MOESK", are reliable. Nevertheless, we do not guarantee accuracy of this information which can be shortened or incomplete. All opinions and assessments contained herein show our opinion as at the date of publication and are subject to change without any notice.

JSC "MOESK" does not bear responsibility for the consequences of use of the opinions contained herein or in statement, or incompleteness of the information.

JSC "MOESK" does not incur obligations in respect of revision or confirmation of forward-looking statements and assessments, as well as on updating of the information contained herein.



Joint-Stock Company "Moscow United Electric Grid Company"

THANK YOU FOR YOUR ATTENTION!

115114, Russian Federation, Moscow,

2-nd Paveletsky proezd, 3, build. 2

Tel.: (495) 980 -1288,

Fax: (495) 585-1451

IR Department

Tel.: +7 (495) 984-5772, 984-5774

E-mail: ir@moesk.ru

2012 Financial Report according to IFRS is available at: http://www.moesk.ru/raskritie/disclosure_securities/annual_reports/

www.moesk.ru